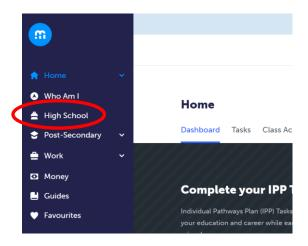
## myBlueprint 2023-24 Course Selections

Selections must be input by March 3, 2023

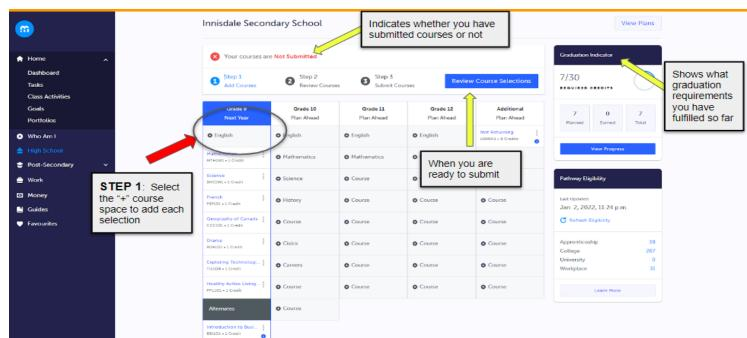
## **Step 1** – Login to myBlueprint.

- Go to www.myblueprint.ca and log in.
- From the left menu, click on HIGH SCHOOL.



## **Step 2** – Add your course selections.

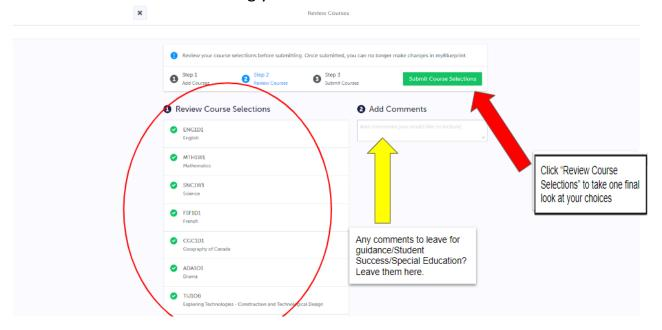
- Under next year's grade, select the "+" in each course space to add your selection.
- Find specific courses in the department section.
- Be sure to include two alternates.
- For more information about courses, prerequisites, etc. please see the 2023-24 TLSS Course Calendar found on the TLSS website or in the General Guidance section of the Guidance Google Classroom.





## **Step 3** – **Submit your courses.**

- Click the blue REVIEW COURSE SELECTIONS box to carefully review the classes you have selected.
- If your courses are correct, click the green SUBMIT COURSE SELECTIONS button.
- Note that if you receive an error message when you attempt to submit your courses, you will need to go back into your course selections to correct the error, and then resubmit your course selections.
- Note also that once you have submitted your courses, you cannot make changes yourself. Contact your guidance counsellor for assistance if you wish to change a selection after submitting your courses.



Congratulations on submitting your course selections!

